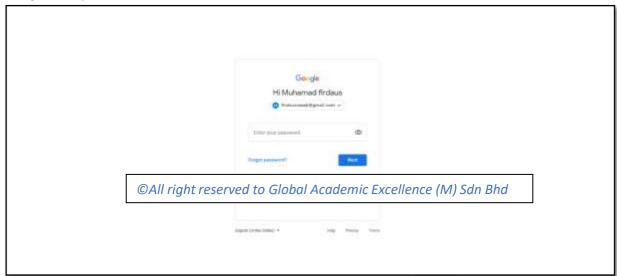
Step to upload your video in Google Drive and get Shareable Link

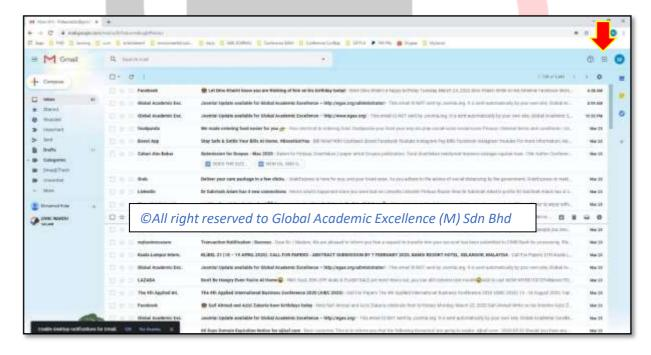
Step 1:

Log in into your Gmail Account



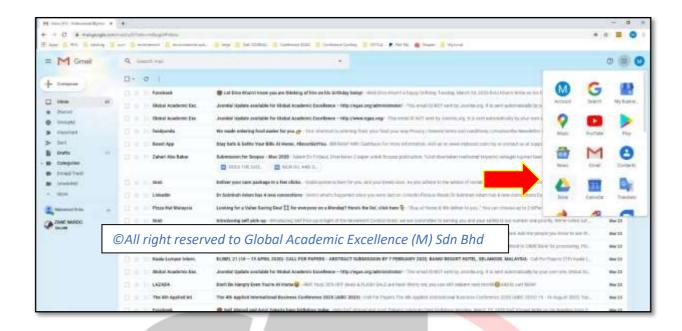
Step 2:

Once you log in, Click the dot shown in the picture.



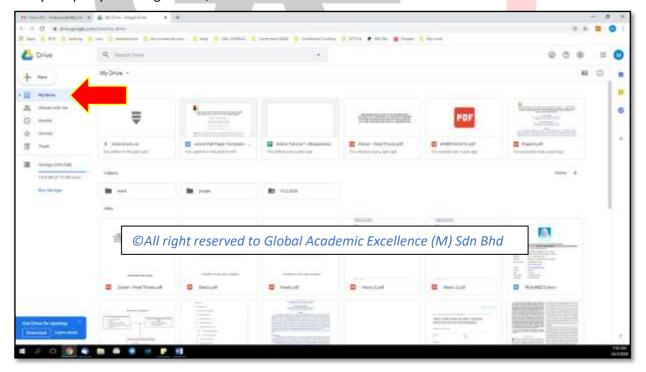
Step 3

Click on Drive



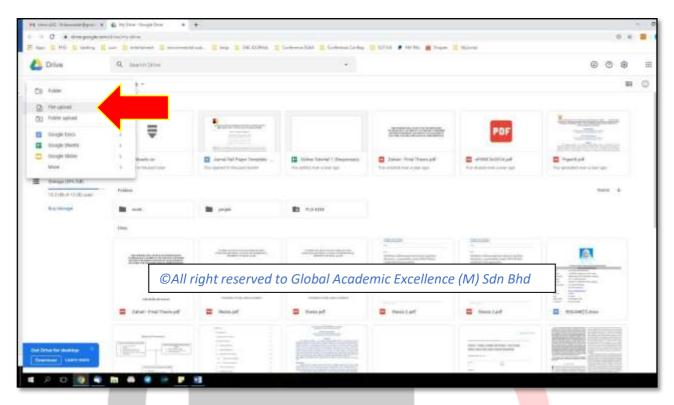
Step 4

After you open your Google Drive, Click on New button



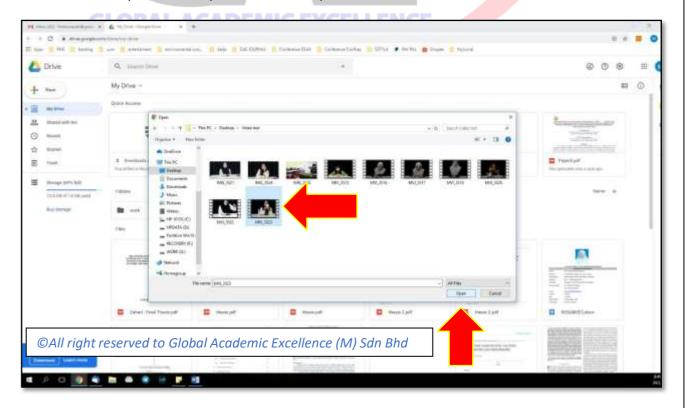
Step 5:

Then click File Upload



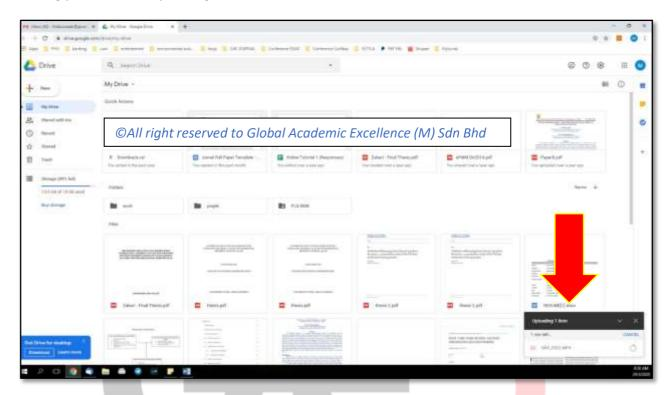
Step 6:

Choose video that you want to upload, then click Open



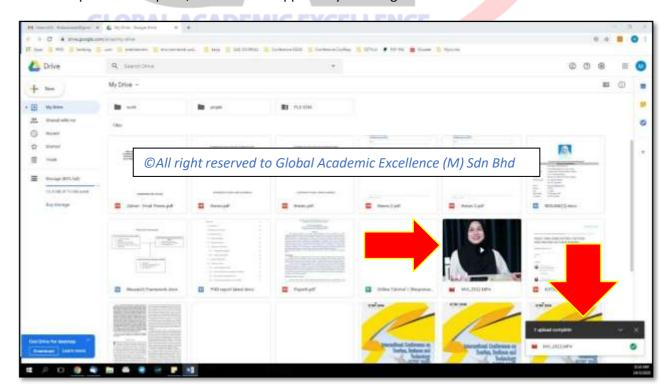
Step 7

Waiting your video for uploading.

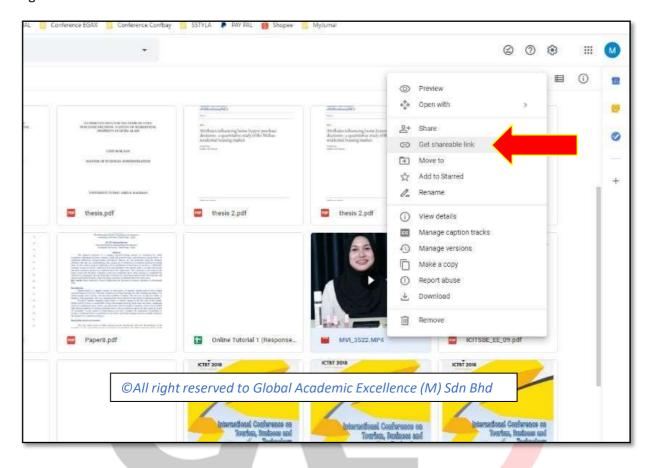


Step 8

Once the upload is Complete, the video will appear in your Google Drive file.

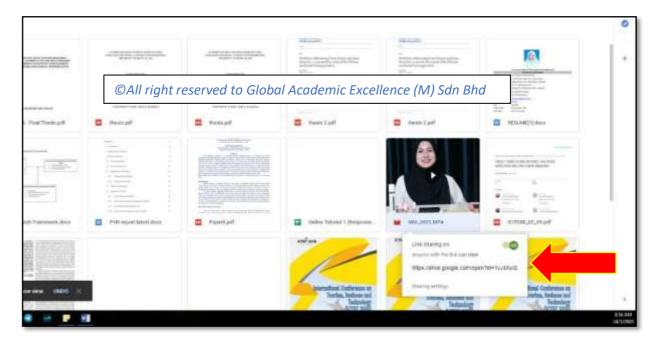


Step 9Right Click on to the file and choose "Get shareable link"



Step 10 GLOBAL ACADEMIC EXCELLENCE

The link will be automatically copy to your clipboard. Or you can manually copy the link. Make sure the link is "Anyone with the link can view", so we can download your video.



Step 11

Copy the link and sent it to us through email, at ircaseofficial@gmail.com. We will download the video and make some editing before we upload the video into our YouTube Channel and Facebook Page. Please do send your slide as well.

Please submit your video and slide before or on $\mathbf{9}^{\text{th}}$ August 2023.

*If you have any technical problems, you may Contact or WhatsApp us at +60108428094 or +6011-10968094

©All right reserved to Global Academic Excellence (M) Sdn Bhd

